

7th meeting of the Expert Group on the EMFF

7th meeting of the Expert Group on the EMFF 10 November 2015 Brussels

- ► FARNET Support Unit 2014-2020
- State of Play of programming Community-Led Local Development
- ▶ 2015 Annual Work Plan
- ► Results of needs analysis Phase 1
- ► Key elements of work plan 2016
- ► Focus on National Networks



Support Unit 2014 - 2020

10 November 2015 Brussels



FARNET vs FARNET Support Unit

► FARNET : Fisheries areas network

• Community of people implementing CLLD (FLAGS, MA's, NN's, project promoters, DG MARE, FSU,...)

► FSU: FARNET Support Unit

- Central team
- Geographic experts
- Supporting the network and assisting DG MARE in implementing CLLD in fisheries and coastal areas.

Thematic & Territorial Coordinators

Thematic & Territorial Coordinators

Thematic & Territorial Officers

Team L.
Contract M.+Deputy
Team Assistant

Thematic & Territorial Officers

Events/ Communication

Journalists; graphic design; website; event: Com. Coordinator

Geographical Experts + ad hoc Thematic Expertise



FARNET Support Unit: geographic distribution

	MS	S. Gomes da Silva	M. Burch	C. Gobin	L. van de Kolk	U. Budzich- Tabor	J. Grieve	M. Van Soetenda ele	Geographical experts	
1	BG						\checkmark		Tanya Shoumkova	
2	CY		\checkmark						Afroditi Mantzinou	
3	DE			\checkmark					Dirk Schubert	
4	DK							\checkmark	Hans Jorgen Jensen	
5	EE				\checkmark				Ahto Oja	
6	ES		\checkmark						Rosa Chapela	
7	FI			\checkmark					Petri Rinne	
8	FR			\checkmark					Thomas Binet	
9	GR		\checkmark						Afroditi Mantzinou	
10	HR						\checkmark		Visnja Jelic-Mueck	
11	IE						\checkmark		Susan Grieve	
12	IT							$\sqrt{}$	Carlo Ricci	
13	LT				\checkmark				Simona Utaraite	
14	LV				\checkmark				Valdis Kudins	
15	PL					\checkmark			Ireneusz Kaminski	
16	PT	\checkmark							Miguel Gaspar	
17	RO						\checkmark		Simona Pascariu	
18	SE	$\sqrt{}$							Stig Hansson	
19	SI					\checkmark			Marco Koscak	
20	UK						$\sqrt{}$		Susan Grieve	



CLLD state of play: EFF, EMFF and other ESI Funds



Presentation overview

- ► CLLD under EFF (update on Axis 4)
- ► MS plans for CLLD under EMFF (approved or draft OPs)
- ► CLLD in other ESI Funds (analysis of Partnership Agreements and ENRD CP survey)

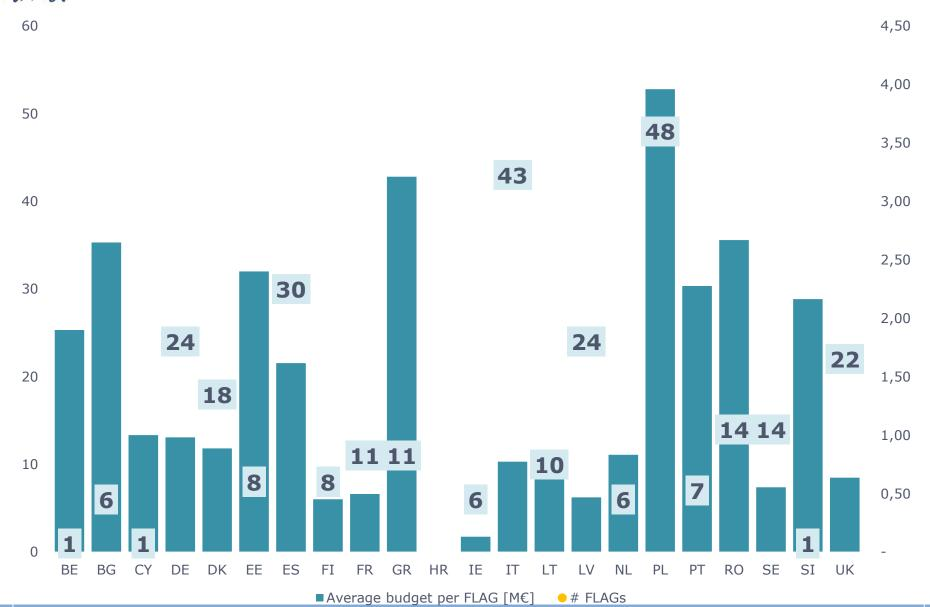


Axis 4 versus total EFF



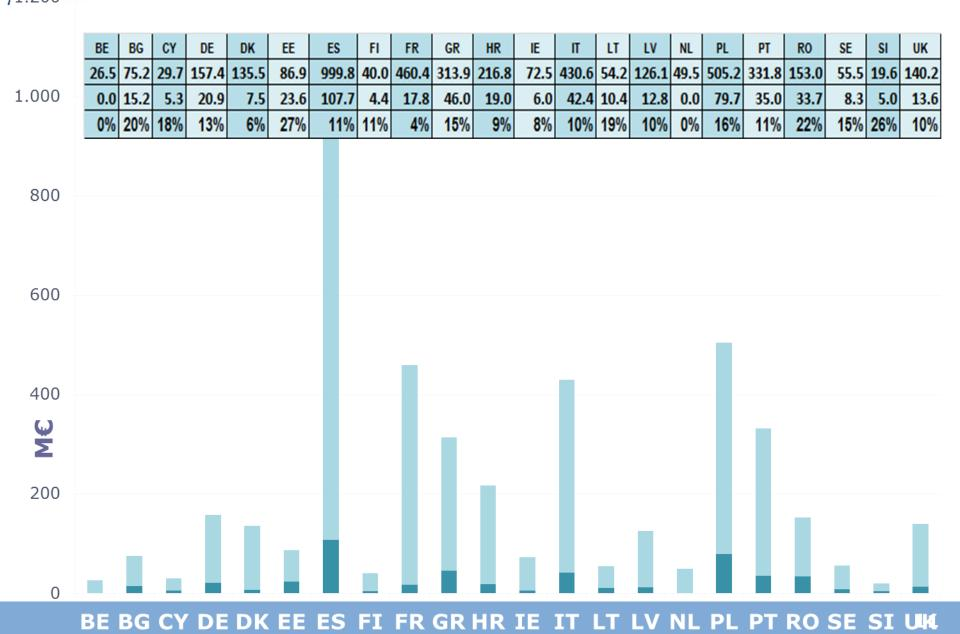


No. of FLAGs and average EFF budget



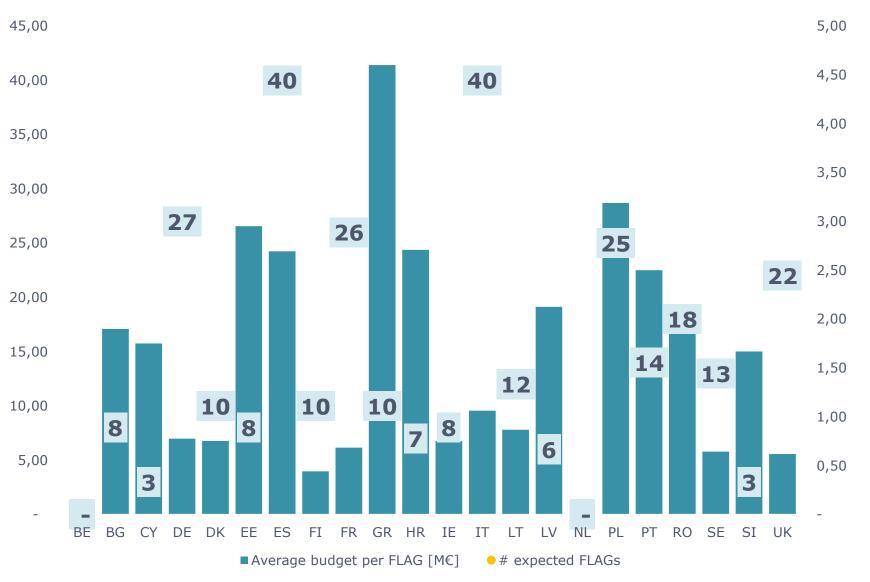


CLLD (UP4) versus total EMFF (fisheries only)



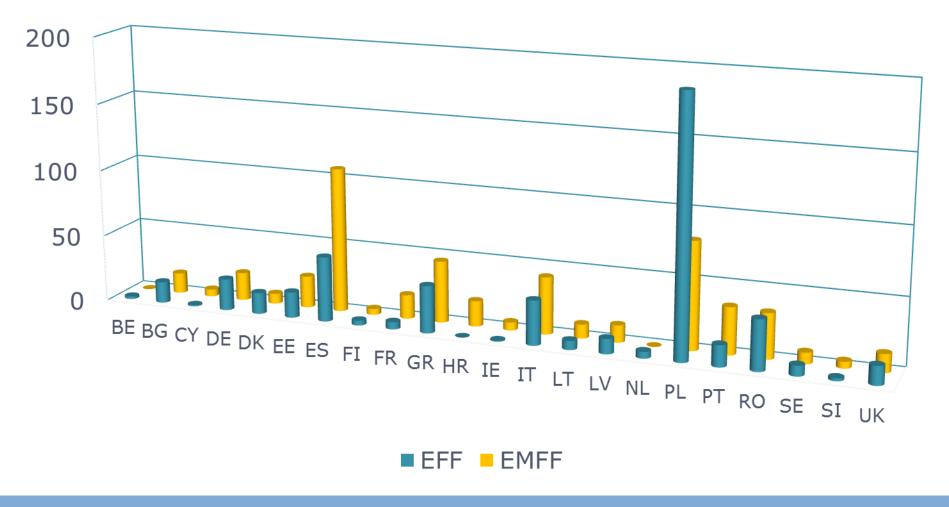


Expected no. of FLAGs and average EMFF budget





Comparing Axis 4/UP 4 budgets



farnet	Major changes
7 - 11 7 - 50 - 1	% for GLLD

MS

BE, NL

CY

DK

ES

FR

GR

IE

LT

LV

PL

PT

SI

首	Major changes
---	---------------

Major changes	5
---------------	---

+

5% 18%

5% 11%

3% \$\tilde{\rho}\$ **4%**

2% 🖈 8%

12% 🖈 **19%**

9% 🖈 10%

7% 🖈 **11%**

10% 🖈 **26%**

Major changes	
---------------	--

none

12% % 6%

17% \$ 15%

26% \$ 16%

No. of FLAGs

none

18 🔖 10

11 🖔 10

24 🖔 6

48 🖔 25

+

1 🖈 3

30 🖈 40

11 🖈 26

6 A 8

10 🖈 12

7 🖈 14

1 🖈 3

Average FLAG budget

1 🖈 1.8

1.6 🖈 2.7

0.5 🖈 0.7

3.2 🖈 4.6

0.1 🖈 0.8

0.7 🖈 0.9

0.5 🖈 2.1

2.3 🖈 2.5

none

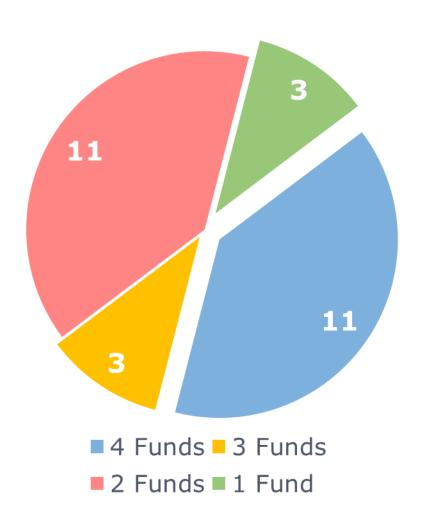
0.9 \$ 0.8

4 🖔 3.2

2.2 🔄 1.7



ESI Funds involved in CLLD (multifarnet funded or single-funded LAGs)

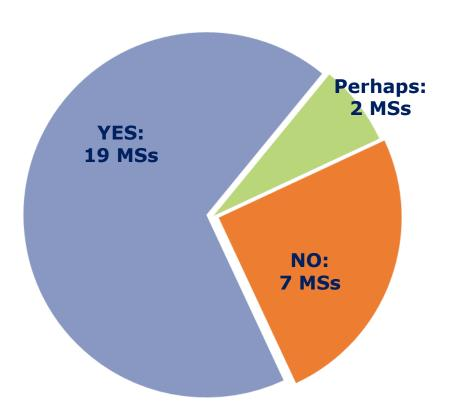


Category	MS
EAFRD, ERDF, ESF & EMFF	BG, DE, ES, FR, GR, IT, PL, PT, RO, SE, UK
EAFRD, ERDF, ESF	CZ, HU
EAFRD, ERDF & EMFF	SI
EAFRD & EMFF	CY, DK, EE, FI, HR, IE, LV
EAFRD & ERDF	AT, SK
EAFRD & ESF	NL (possibly)
Only EAFRD	BE, LU, MT

Source: ENRD CP - Screening of 28 approved Partnership Agreements



MS planning to support multi-funded CLLD strategies

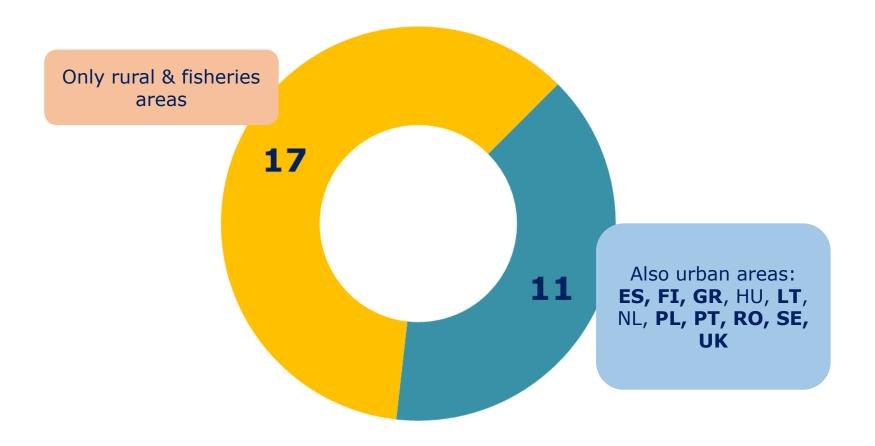


Multifundi ng:	MS
NOT ALLOWED	BE, EE, HR, IE, LU, MT and NL
ALLOWED	AT, BG, CZ, DE, DK, ES, FI, FR, GR, HU, IT, LT, LV, PL, PT, SE, SI, SK and UK
NOT EXCLUDED	CY, RO

Source: ENRD CP - Screening of 28 approved Partnership Agreements



Member State urban areas: Member States where CLLD is possible also in



Source: ENRD CP - Screening of 28 approved Partnership Agreement



Other observations on CLLD from PA screening

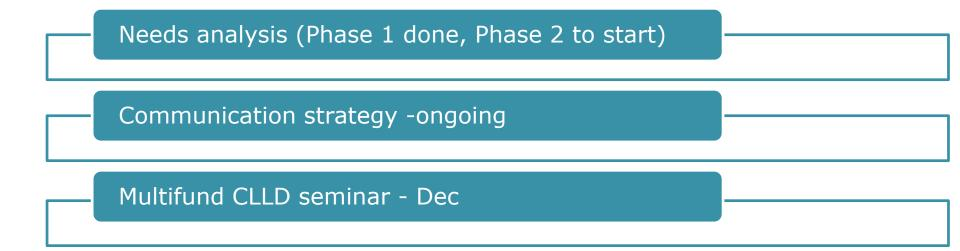
- Measures to ensure a coordinated approach include:
 - Joint MA for all CLLD Funds (SE)
 - Joint body with delegated responsibilities (DK)
 - Joint Monitoring Committee (UK Sc)
 - Nominating a "Lead Ministry" (SK)
 - National Permanent Conference (CZ)



2015 Annual Work Plan

- Build knowledge and capacity in Community-Led Local development
- ► Identify and disseminate successful responses to key challenges for coastal, fisheries and aquaculture areas across Europe
- ► Ensure the flow of information among stakeholders involved in Community-Led Local Development
- ► Support cooperation between FLAGs and with other local development partnerships throughout Europe and beyond.

AWP 1 key activities





Multifund CLLD seminar – Edinburgh

- ▶ 8-10 December 2015 transnational seminar specifically aimed at MAs, including MA's for other ESI Funds.
- ► Over **100 participants** from 22 countries
- **▶** Objective:
 - support MAs in implementing the CLLD approach and
 - □ foster their cooperation in ensuring the most efficient use of the ESI Funds available for integrated local development strategies
- ▶ **Agenda:** presentations, discussion panels, workshops and clinic sessions which will explore how best to use CLLD across the different Funds to achieve local and programme level objectives.



Analysis of CLLD stakeholders needs

FARNET Support Unit Monica Veronesi Burch Margot Van Soetendael **FARNET Session**

7th meeting of the Expert Group on the EMFF 10 November 2015 Brussels



Needs Analysis: INTERIM report

CLLD in MS

BG ES IT RO

CY FI LT SE

CY FI LV SI

DE FR L LV SI

UK

EE HR

Support needs by stakeholder group

MA NN FLAG DG MARE

Prioritisation of potential support activities for 2016 and beyond

CAPACITY BUILDING

exchange of GOOD PRACTICE

FLAG COOPERATION

DISSEMINATION of information



Methodology and Information sources



DESK RESEARCH



SURVEYS to MA (42), NN (6), FLAG (100)



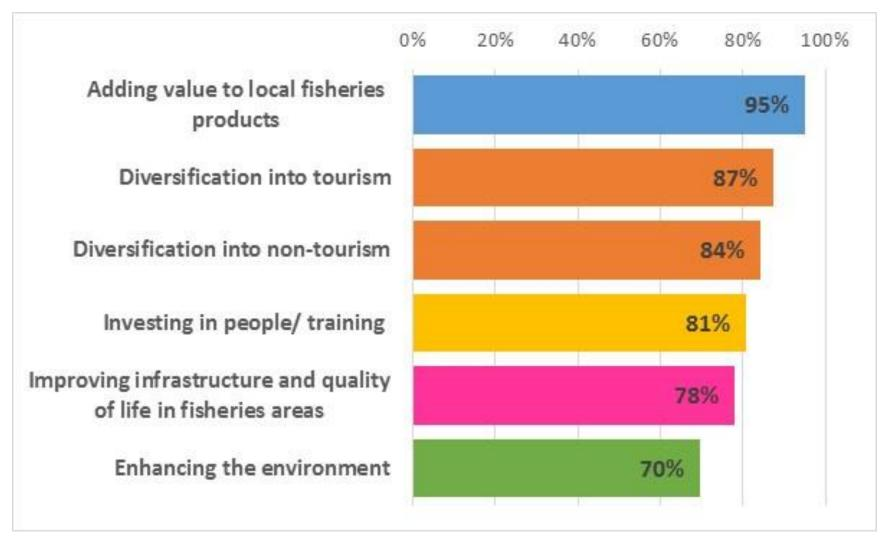
INTERVIEWS to MA (28), NN (5), FLAG (22)



FOCUS GROUPS with DG MARE, FSU Geographical Experts



Thematic needs... a first insight



BLUE: fisheries ORANGE: diversification YELLOW: human capital PINK: infrastructure & QoL GREEN: environment



MA survey, September 2015

	Not foreseen but not yet started	Under In place	support			
TOPIC / THEME	STATE C	FSU support asked [%]	Written documents [%]	Meetings [%]	Exchange [%]	
Development of monitoring and evaluation systems	15% 36%	36% / 13%	79 %	59 %	24 %	16 %
Ensuring capacity building for FLAGs	5% 59%	22% 14%	71 %	48 %	27 %	26 %
Preparation of guidance material for FLAGs	5 <mark>%</mark> 49%	38% 8%	61 %	62 %	16 %	21 %
Procedures for selecting FLAGs & strategies	44%	44% 12%	58 %	57 %	21 %	21 %
Coordination mechanisms with other ESI funds	28% 38%	30% 5%	55 %	47 %	26 %	27 %
Development of administrative procedures (delivery systems)	38%	58% 3%	53 %	54 %	27 %	19 %







万 Yey areas of support needs

MA

NN

FLAG

DG MARE

Support NN

RESULTS oriented CLLD

Foster COOPERATION

Knowledge sharing with DG MARE

KEY AREAS

Launch CLLD

COORDINATION & communication

DELIVERY systems



Overview of priority needs - I



MA meeting (with NN representatives)

Setting up NN

- Coordination
- Foster FLAG Cooperation
 - Delivery system

MA, NN



Bilateral support / information sharing

- Set up and launch NN, support new NN teams
- Delivery system, coordination

MA, NN



Transnational seminar

- Multi-funding (December 2015) Stakeholders of ESI Funds
- M & E systems, result oriented CLLD
- Added Value to local fisheries products -> fine-tune



GP summary sheets: NN, Cooperation, delivery...

In-depth guide: result oriented CCLD



Overview of priority needs - II

INFORMATION sharing

- Web site
- Magazine
- FARNET Flash
- Country sheets
- FLAG fact sheets
- Q&A
- CLLD examples of MSs
- Video's
- Cooperation section
- Social media



EXCHANGE EC desks vs FSU

- Regular bilateral contact and group meetings
- Sharing mission reports
- CLLD examples in MSs

DG MARE



FARNET ANNUAL WORK PLAN 2016

FARNET Support UnitGilles van de Walle

FARNET Session7th meeting of the Expert Group on the EMFF

10 November 2015 Brussels

▶ Strategic elements for the 2014-2020 period

► FARNET key priorities for 2016 and related strategy

▶ Question & answers



Strategic elements for FARNET in the 2014-2020 period

Capitalize on hard earned social capital of FARNET 1...

- ▶ more than 312 Fisheries Local Action Groups (FLAGs) were set up,
- ▶ 11000 projects were implemented, creating or maintaining thousands of jobs;
- ► initiated a positive dynamic on shaping the future of local fishing communities.



Strategic elements for FARNET in the 2014-2020 period

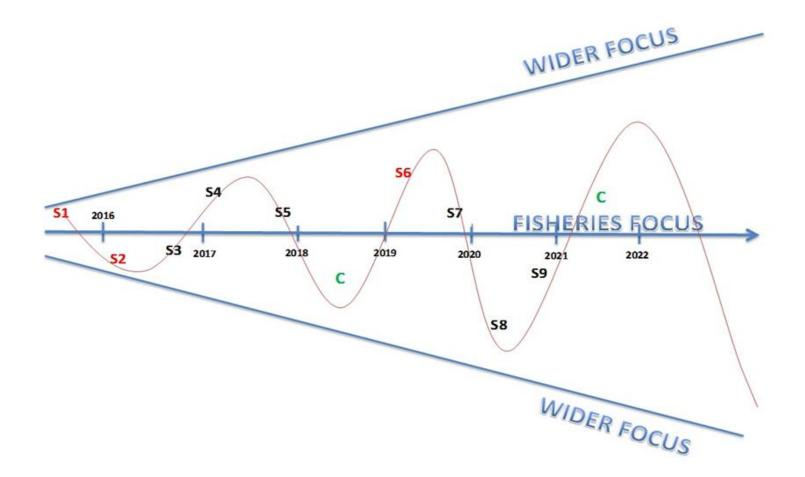
...To build thriving coastal communities by 2020

- Innovation, resilience and inclusion are at the heart of thriving communities;
- ▶ Based on FARNET 1 achievements, FLAGs are now ready to act for a prosperous future of coastal communities;
- ► They should lead coastal communities to adapt to and benefit from challenges and opportunities of a changing environment.



Strategic elements for FARNET in the 2014-2020 period

... Through an incremental approach to thematic support





Demonstrating results and shaping the future

Achieving and demonstrating results = key for this second period

► Start to look beyond the 2020 deadline and the rationale for CLLD intervention in the future;

- ► Speeding up and improving the set-up of delivery systems Including improving delivery procedures, support to national networks...
- **▶** Fostering results oriented CLLD

Support to strategy development, monitoring and evaluation, reflection at a wider level on FARNET actions beyond 2020...

Laying the ground for further cooperation

Rules and procedures for cooperation, foster cooperation projects, information on cooperation practices...

Dynamising local supply chains

Add value to local product, promote innovation, biotechnology,...



FARNET major activities/products for 2016

- 2 transnational seminars for FLAGS (and related technical guides)
 - S2: Result oriented CLLD
 - S3: Dynamizing local supply chains
- ▶ 2 MA/NN meetings
 - Del. systems/ National network set up/ Monitoring and evaluation/Cooperation procedures
- **▶** New website
- **▶** Publications
 - Good practices (method., thematic/ short, long)
 - FARNET Flash
 - 1 magazine
- ► Tailor made support and capacity building
 - 5priority countries (ES/HR/IT/PL/RO)
- ▶ Cooperation landscape



FARNET provisional timeline for 2016

			4	2016 AW	P 2 Ind	icative t	imeline					
	Y2-Q1			Y2-Q2			Y2-Q3			Y2-Q4		
	Jan	Feb	March	April	May	June	July	Aug	Sept	Oct	Nov	Dec
GE Meeting									Х			
Annual Work Plan												AWP 2017
Transnational seminars (2)				Result oriented							Supply	
MA/NN meetings (2)					Х				Х			
Website								New website				
Electronic flash reports (10)	Х	х	х	Х	Х	х			Х	х	Х	Х
Magazine (1)									Х			
Brochures (2)			Multi fund CLLD					Result oriented CLLD				
Cooperation												Х



National Networks: roles, objectives & activities

FARNET Support Unit Lorena van de Kolk

FARNET Session

7th meeting of the Expert Group on the EMFF 10 November 2015 Brussels



Presentation structure

- ► Importance and role of the NNs
- ► State of play
- ► Priorities and support for 2016





Why are National Networks important?

A key tool for effective implementation

Bring together all the stakeholders involved in the CLLD delivery

Stimulate exchange, foster innovation

Integrate local action in the wider context



Role of the National Network

Provide technical support to FLAGs

Facilitate exchange and learning

Strenghten communication between the various actors of the delivery chain

Increase the visibility of CLLD and its results



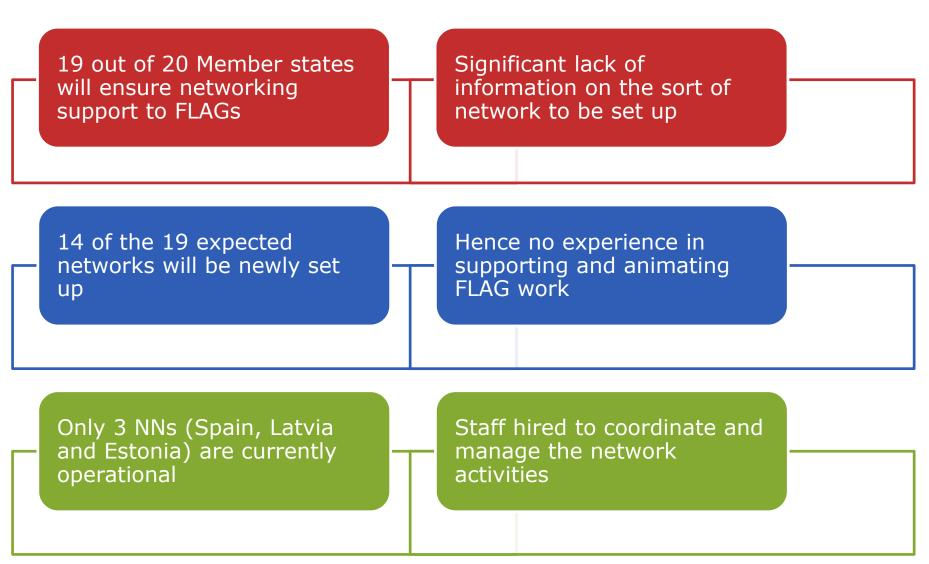


Foreseen activities of NNs

Potential activities	Member States	# of MS
Facilitating exchange of experience / good practice	EE, FI, HR, IE, LV, LT, PT, RO, SE, SI, UK	11
Supporting cooperation	BG, EE, IE, LV, PT, RO, SE, SI, UK	9
Organising & animating FLAG meetings	EE, ES, FR, IE, LV, PL, RO, SE, UK	9
Capacity building/ training activities for FLAGs	BG, EE, FI, FR, LV, RO, SI	7
Creation and/or management of website/ social media	EE, ES, FR, LV, PL, RO	6
Guidance material for FLAGs (e.g. on procedures, project selection, evaluation)	EE, ES, FR, LV, PT, RO	6
Direct / technical support	FR, LV, LT, RO, SE	5
Dissemination/promotion of CLLD results, including outreach to the fisheries sector	EE, FR, HR, LT, SI	5
Evaluations / studies of CLLD	EE, LV, RO, SI	4
Facilitating dialogue between different delivery actors, e.g. FLAGs, IBs, PAs, MA	ES, FR, LV, RO	4
Cooperating with other networks (rural, regional)	FI, FR, SI	3
Visits to FLAG areas	ES, LT	2
Monitoring FLAG projects/ results	ES, SI	2
Expert advice & support for innovation	SI	1

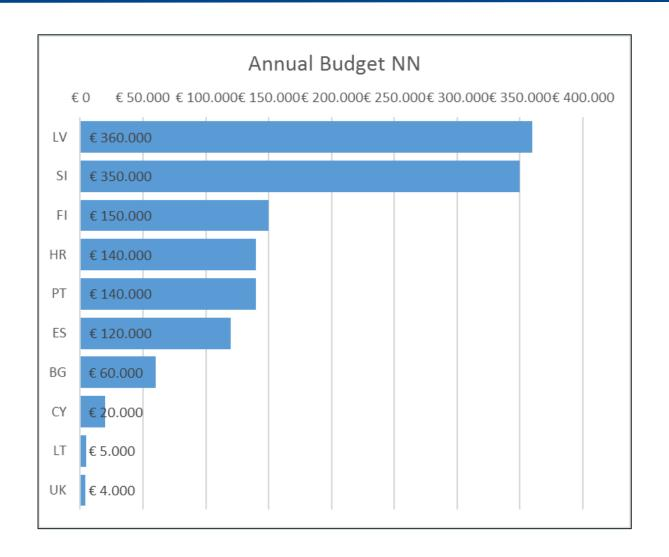


Tational networks CLLD EMFF 2014-2020





Overview of foreseen NNs budget





FSU support activities for NNs

Two clear priorities for 2016

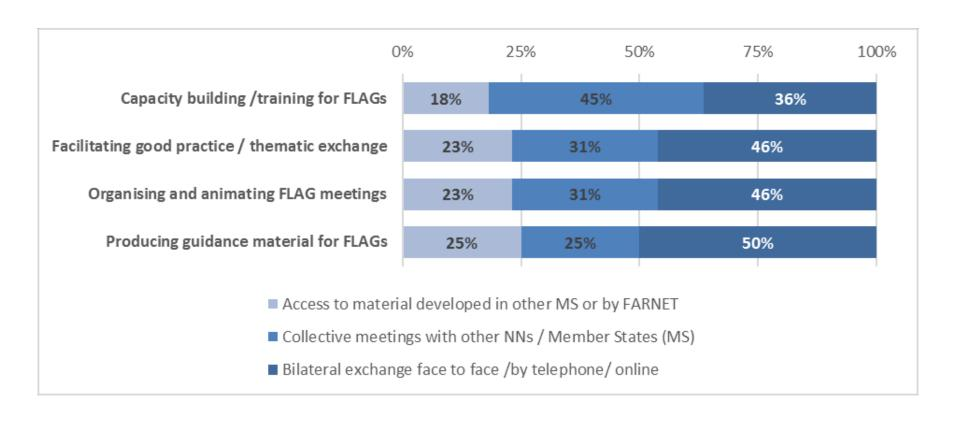
- ► Help MAs plan, design and launch their National Networks as soon as possible;
- ► Support the newly launched NN teams to be as effective as possible in delivering support to the FLAGs.





Specific areas where FSU support is needed farnet


Tasks for which NNs felt they would benefit from FSU support or exchange with other Member States	# NNs= 6
Providing capacity building/training for FLAGs	83%
Collecting and disseminating of Good Practices	67%
Supporting inter-territorial or transnational cooperation	67%
Organising and animating FLAG meetings	33%
Preparing guidance material for FLAGs	33%
Creating and animating a network website / social media	0%





Specific cooperation support from FSU

- ► MA and NN meeting on cooperation
- **▶** Provision of information
- **▶** Good practice summary sheets
- ► Regular bilateral communication and support
- ► Helping NNs foster cooperation with other CLLD groups





Thank you!



FARNET Support Unit 38 rue de la Loi 1040 Bruxelles +32 2 613 26 50

www.farnet.eu

